BARN LIGHTS







DESCRIPTION

The LED Barn Lights combines optical performance, energy efficiency and versatility to meet the needs of any area. It features a power door for easy maintenance and 3G vibration rated construction. This LED solution provides uniform and energy conscious illumination for municipal streets, commercial and perimeter lighting.

SPECIFICATION FEATURES

Overview

- Initial Delivered Lumens: 3,780~5600lm
- CRI: > 70
- CCT: Optioal 3000K, 4000K and 5000K
- Mounting: Mounts directly to wall surface or to pole with mounting arm (accessory sold separately)

Construction

- Durable, die-cast aluminum housing dark bronze polyester powder-coat finish
- Twist-lock photocell included

Recommended use

- General Area Illumination
- Entryways & Pathways
- Yards & Loading Docks

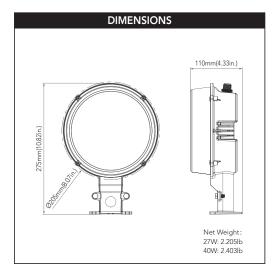
- Operating Minimum: -40°C (-40°F)
- Lifespan: Estimated >50,000 Hours
- Power Factor: ≥ 0.9
- Total Harmonic Distortion: ≤20%
- · Limited Warranty: 5 Years
- Replaces up to 175W MH

Electrical

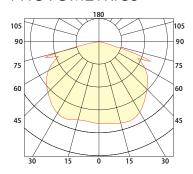
- Input Voltage: 120-277V
- Operating Temperature Range: -40°C - + 45°C (-40°F - + 113°F)

Listing

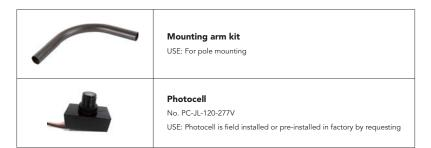
- cULus Listed
- Suitable for wet locations



PHOTOMETRICS



ACCESSORIES



PERFORMANCE DATA

SYSTEM WATTS	VOLTAGE	CRI	LUMENS (4000K)	LPW (4000K)	LUMENS (5000K)	LPW (5000K)
27W	120-277V	70	3780lm	140 lm/W	3800lm	141 lm/W
40W	120-277V	70	5550lm	139 lm/W	5600lm	140 lm/W

ORDERING GUIDE Example: CLSDD27W 27V XXK Y Y **Fixture Type** Wattage Voltage CCT **Finish** Photocell (Option) CLSDD 27W 27V 120-277V **30K** 3000K P0 120-277V Photocell 27 D Dark Bronze 40 40W **40K** 4000K **B** Black 120V Photocell **50K** 5000K **W** White SG Silver Gray

